



Data Sheet

Customer:Part No:Sample No:Description:3528 R/IR/R 6pin SMDItem No:

Customer				
Check	Inspection	Approval	Date	





Features

- Package Size: $3.5(L) \times 2.8(W) \times 1.9(T)mm$
- Silicone Packed
- Suitable for different working environment
- Super long lifetime: 50000HRs
- Anti UV
- White colors are available in(2300K- 25000K)
- Wide viewing angle ($2 \theta 1/2 = 120^{\circ}$)

Applications

- Indoor lighting: Fluorescent lamp, tube
- Commercial illumination and displays: Advertising words, light box
- LCD Backlighting
- Decorative lighting: light strip
- Automotive interior auxiliary lighting
- Other illumination and displays

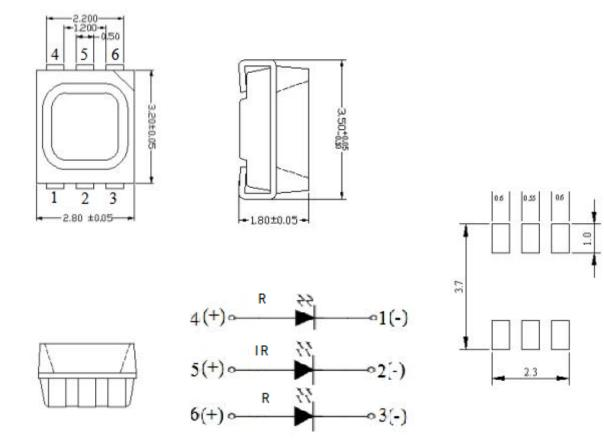
Device Selection Guide

ITEM	MATERIALS		
Resin	Silicon		
Bonding wire	25 Em Au		
Lens color	Water Clear		
Dice	InGaN		





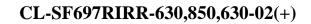
REFLECTOR COATING TYPE HIGH-PERFORMANCE LEDs High Performance SMD Single-Color Top LEDs



NOTES:

- 1. All dimensions are in millimeters (inches);
- ² Tolerances are 0.2mm (0.008inch) unless otherwise noted





Absolute maximum ratings

(TA=25℃)

Paramete	Symbol	Rat	Unit
Forward current	IF	20	mA
Reverse voltage	VR	5	V
Power dissipation	Pd	170	mW
Operating Temperature	ТОР	-20 ~+80	°C
Storage Temperature	Tstg	-40 ~+80	Ĉ
Peak Forward Current (Duty 1/10 @ 1KHz)	IFP	20	mA
Lead Soldering Temperature (5mm From Body)	TSOI	260°C For 5 Seconds)/°C	

Electro-optical characteristics

(TA=25℃)

Parameter	Test Condition		Symbo	Value			U
Farameter			Symbo	Min	Avg	Max	Unit
Forward voltage	I F =20mA		Vf	1.3		2.3	V
	I F =20mA	R	nm	625	630	635	nm
Wavelength	I F =20mA	IR	nm	-	850	_	nm
	I F =20mA	IR	nm	625	630	635	nm
	I F =20mA	R	mcd	250	_	400	mcd
Luminous ntensity	I F =20mA	IR	mcd	10	_	20	mw
	I F =20mA	IR	mw	250	_	400	mw
Viewing Angle	////////	/	201/2	///////	120	///////	deg
Reverse Current	///////////////////////////////////////	//	IR	///////	///////	10	EA



- RoHS

Reliability Test Items And Conditions

TestItems	Reference	Test Conditions	Time	Quantity	Criterion
Thermal Shock	MIL-STD-202G	-40℃ (30min) -100℃ (30min)	100Cycles	22	0/22
Temperature	JEITA ED-4701 200 203	-10℃~65℃; 0%~90%RH	10cycles	22	0/22
High temperature storage	JEITA ED -4071 200 201	Ta=100℃	1000H	22	0/22
Low temperatur storage	e JEITA ED -4071 200 202	Ta=-40°C	1000H	22	0/22
High temperature high humidity st		Ta=60℃; RH=90%	1000H	22	0/22
High temperature life	e JESD22-A108D	Ta=80℃	1000H	22	0/22
Normal temperatu life test	re JESD22-A108D	Ta=25℃ IF=150mA	1000H	22	0/22
Resistance to soldering heatt	GB/T 4937, II , 2.2&2.3	Tsol*=(240±5)℃ 10secs	2 times	22	0/22

Criteria For Judging Damage

TestItems	Symbol	Test Condition	s Criteria For Judging Damage
ForwardVoltage	VF	I F =I FT	Initial Data±10%
RecerseCurrent	I R	V R =5V	IR ≤10uA
LuminousIntensity	IV	I F=I FT	Average I V attenuation \leq 30%; single I V attenuation \leq 50%
Resistance to sol dering heat			No cracks inside the material, no material bursting, peeling, no death light

*Note Tsol-Temperature of tin liquid



(Useful hint) :

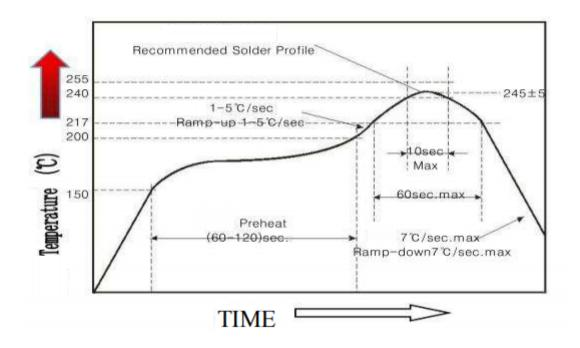
1、Hand Soldering

A soldering iron of less than 20W is recommended to be used in Hand Soldering.Please keepthe temperature fo the soldering iron under 360° while soldering.Each terminal fo the LED is to go for less than 3 second and for one time only.

Be careful because the damage of the product is often started at the time of the hand soldering

ROF

2.Reflow Soldering:Use the conditions shown in the under Figure of Pb-Free Reflow Soldering



- Reflow soldering only allowed to do once
- Stress on the LEDs should be avoided during heating in soldering process

• After soldering, do not deal with the product before its temperature drop down to room Temperature.





Precautions(1)

1. Storage

• Moisture proof and anti-electrostatic package with moisture absorbent material is used, to keep moisture to aminimum.

• Before opening the package, the product should be kept at 30°C or less and humidity less than 60% RH, and beused within a year.

• After opening the package, the product should be stored at 30° C or less and humidity less than 10%RH, and besoldered within 24 hours (1day). It is recommended that the product be operated at the workshop condition of 30° C or less and humidity less than 60%RH.

- If the moisture absorbent material has fade away or the LEDs have exceeded the storage time, baking treatment should be performed based on the following condition: (70±5)°C for 24 hours.
- 2. Static Electricity

Static electricity or surge voltage damages the LEDs. Damaged LEDs will show some unusual characteristic such as the forward voltage becomes lower, or the LEDs do not light at the low current. even not light.

All devices, equipment and machinery must be properly grounded. At the same time, it is recommended that wrist bands or anti-electrostatic gloves, anti-electrostatic containers be used when dealing with the LEDs.